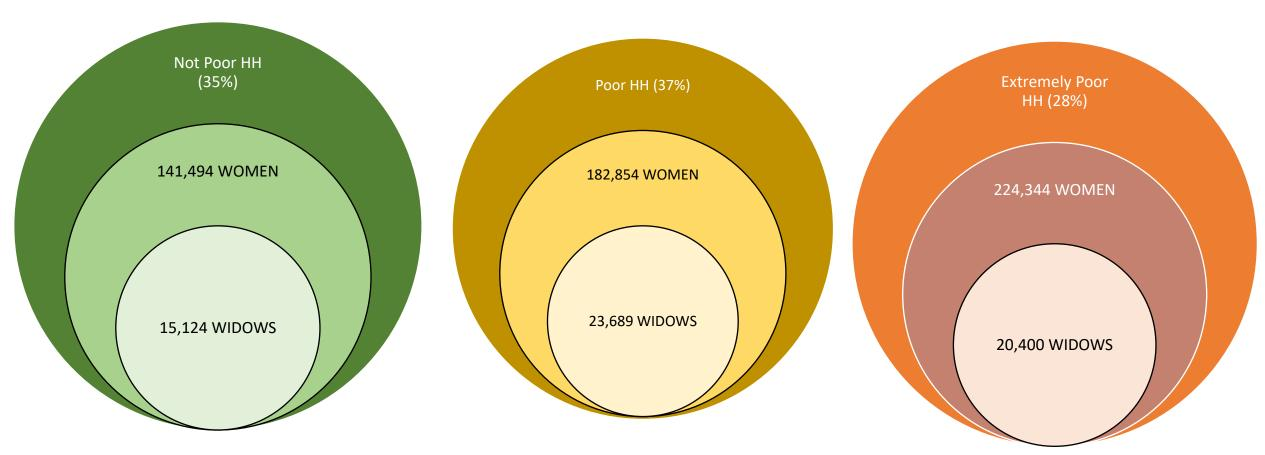
### POVERTY STATUS UPPER EAST

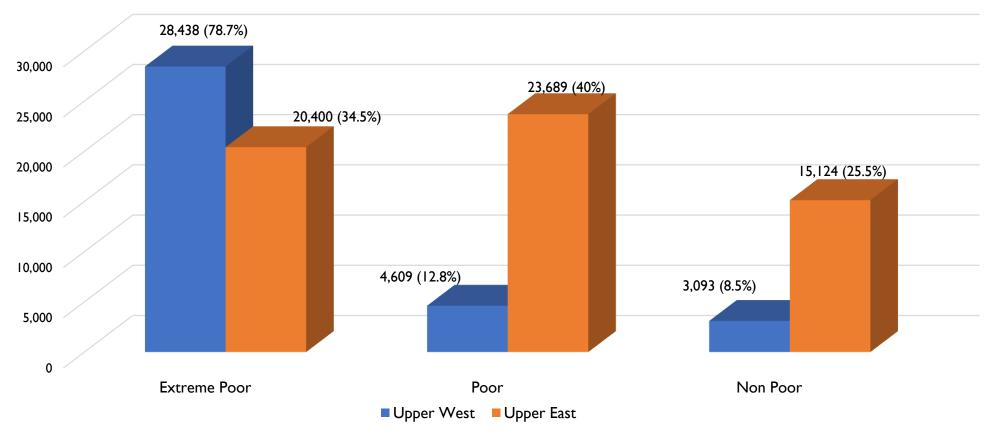




REF:(MoGCSP) and The World Bank,(2016). Ghana National Household Registry: Improving Household Targeting for Social Protection. GNHR-UW-GSOP-16-001

# HOUSEHOLD CLASSIFICATION OF WIDOWS





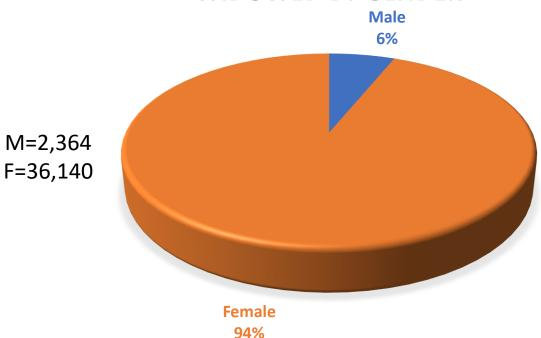
REF:(MoGCSP) and The World Bank,(2016). Ghana National Household Registry: Improving Household Targeting for Social Protection. GNHR-UW-GSOP-16-001

### NUMBER OF WIDOWED PERSONS



#### **UPPER WEST**

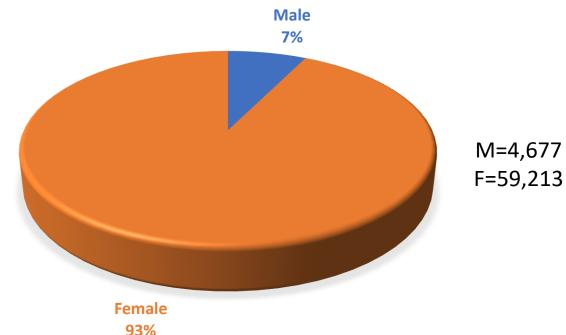
#### WIDOWED BY GENDER



REF:(MoGCSP) and The World Bank,(2016). Ghana National Household Registry: Improving Household Targeting for Social Protection. GNHR-UW-GSOP-16-001

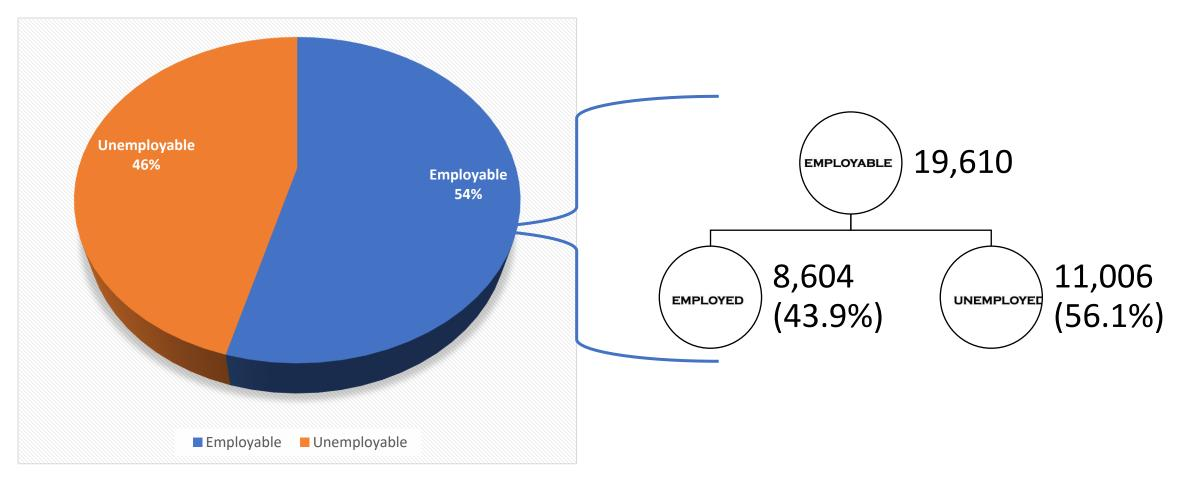
#### **UPPER EAST**

#### WIDOWED BY GENDER



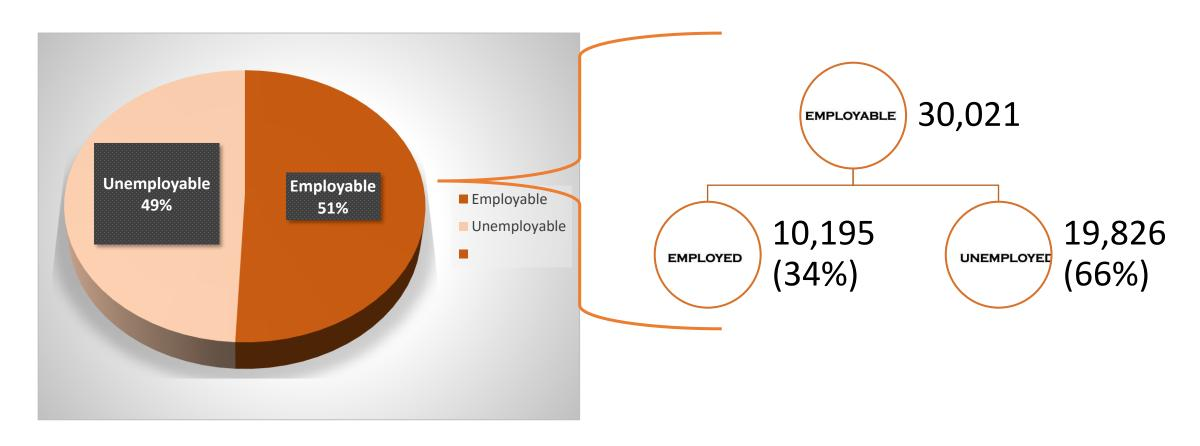
## EMPLOYABLE VRS UNEMPLYABLE WIDOWS- UPPER WEST





## EMPLOYABLE VRS UNEMPLYABLE WIDOWS- UPPER EAST









	UPPER WEST		UPPER EAST	
	NUMBER	%	NUMBER	%
Agriculture	5,642	65.6%	5,279	51.8%
<b>Private Sector</b>	1,682	19.5%	2,949	28.9%
Government	211	2.5%	313	3.1%
Parastatals	56	0.7%	59	0.6%
Cooperatives	43	0.5%	15	0.1%
NGOs	7	0.1%	22	0.2%
Other	963	11.2	1,558	15.3%
	8604	100%	10,195	100%

REF:(MoGCSP) and The World Bank,(2016). Ghana National Household Registry: Improving Household Targeting for Social Protection. GNHR-UW-GSOP-16-001